#### CS3350B Computer Architecture Winter 2015

## Lecture 6.1: Fundamentals of Instructional Level Parallelism

Marc Moreno Maza

www.csd.uwo.ca/Courses/CS3350b

[Adapted from lectures on *Computer Organization and Design*, Patterson & Hennessy, 5<sup>th</sup> edition, 2011]

### **Analogy: Gotta Do Laundry**

- Ann, Brian, Cathy, Dave each have one load of clothes to wash, dry, fold, and put away
  - Washer takes 30 minutes
  - Dryer takes 30 minutes
  - "Folder" takes 30 minutes
  - "Stasher" takes 30 minutes to put clothes into drawers



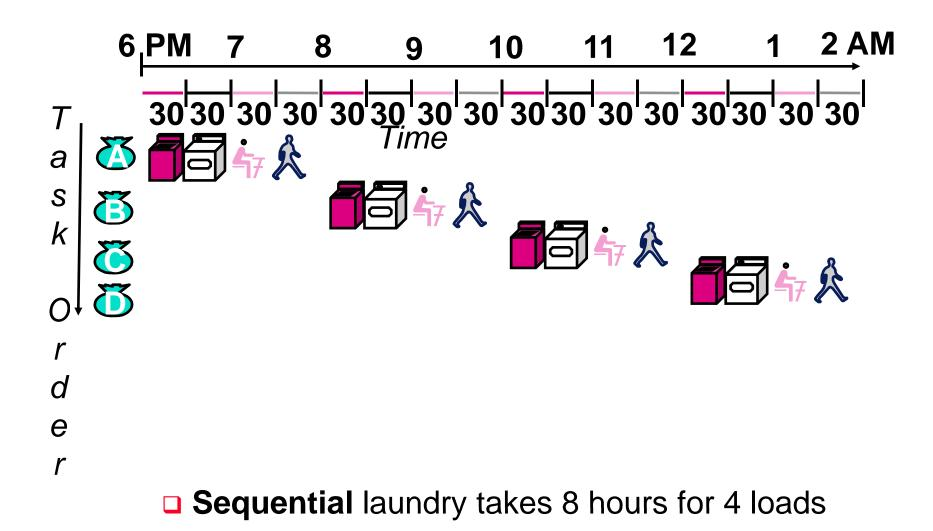






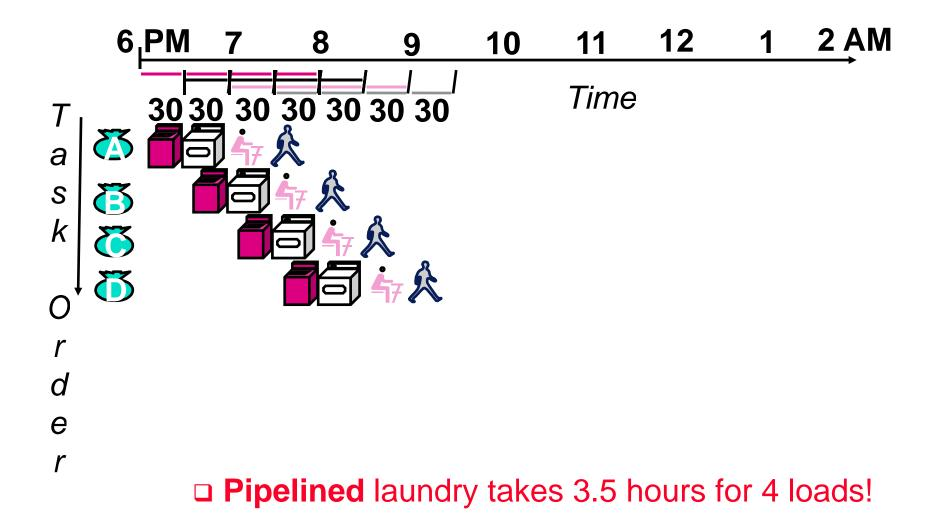


**Sequential Laundry** 

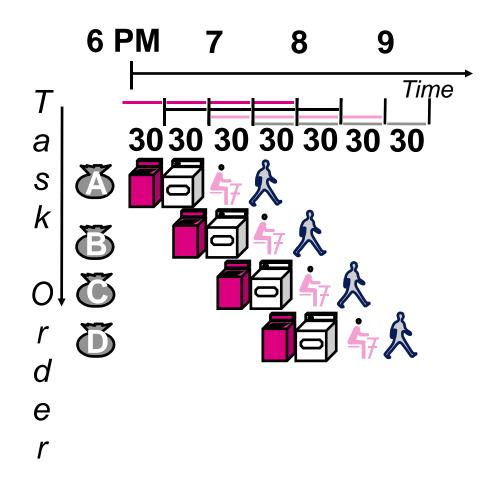


2

**Pipelined Laundry** 

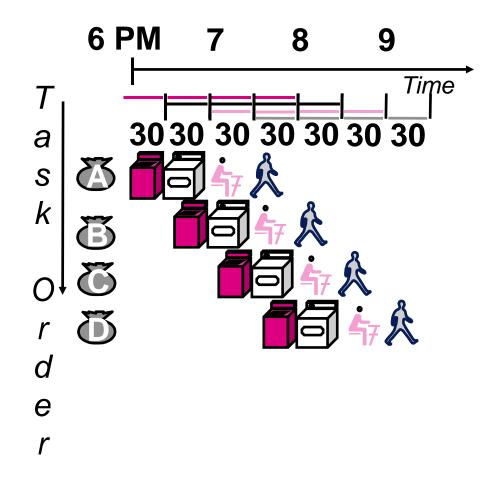


## **Pipelining Lessons (1/2)**



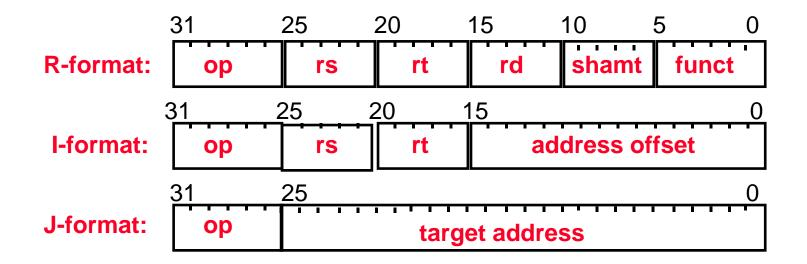
- Pipelining doesn't help <u>latency</u> of single task, it helps <u>throughput</u> of entire workload
- Multiple tasks operating simultaneously using different resources
- Potential speedup = <u>Number</u> of pipe stages
- Time to "<u>fill</u>" pipeline and time to "<u>drain</u>" it reduces speedup: 2.3x vs. 4x in this example

# **Pipelining Lessons (2/2)**



- Suppose new Washer takes 20 minutes, new Stasher takes 20 minutes. How much faster is pipeline?
- Pipeline rate limited by <u>slowest</u> pipeline stage
- Unbalanced lengths of pipe stages reduces speedup

#### **Recap: MIPS Three Instruction Formats**



Examples:

R-format: add, sub, jr

- □ I-format: 1w, sw, beq, bne
- □ J-format: j, jal

# **Recap: Five Stages in Executing MIPS**

#### (1) Instruction Fetch (IFetch)

• Fetch an instruction; increment PC

#### (2) Instruction Decode (Dec)

• Decode instruction; read registers; sign extend offset

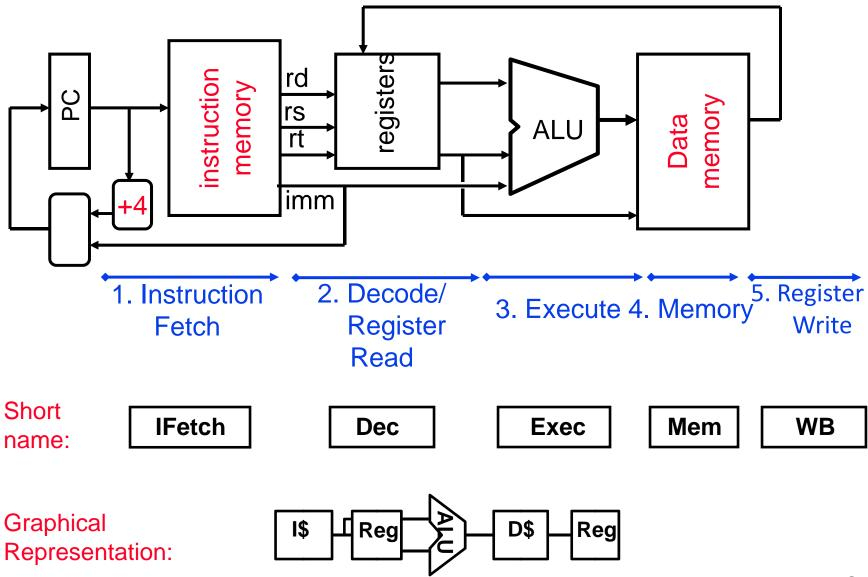
#### (3) ALU (Arithmetic-Logic Unit) (Exec)

 Execute R-format operations; calculate memory address; branch comparison; branch and jump completion

#### (4) Memory Access (Mem)

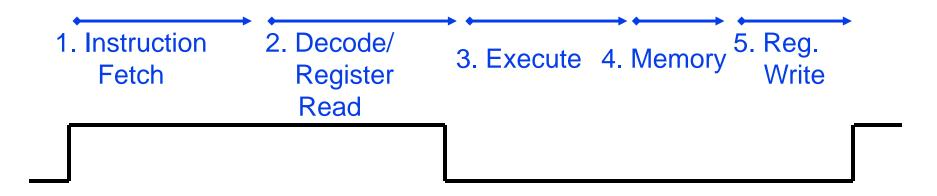
- Read data from memory for load or write data to memory for store
- (5) Register Write (WB)
  - Write data back to register

#### **Graphical Representation**



# Single Cycle CPU Clocking

- All stages of an instruction completed within one long clock cycle
  - Clock cycle sufficiently long to allow each instruction to complete all stages without interruption within one cycle



## **Single Cycle Performance**

Assume time for actions are

- 100ps for register read or write
- 200ps for other events
- Clock rate of the single cycle datapath is?

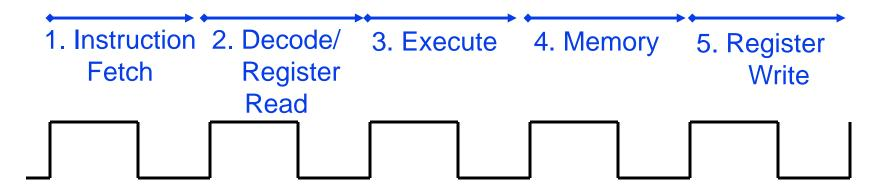
Instr	Instr fetch	Register read	ALU op	Memory access	Register write	Total time
lw	200ps	100 ps	200ps	200ps	100 ps	800ps
SW	200ps	100 ps	200ps	200ps		700ps
R-format	200ps	100 ps	200ps		100 ps	600ps
beq	200ps	100 ps	200ps			500ps

- What can we do to improve clock rate?
- Will this improve performance as well? Want increased clock rate to mean faster programs

# **Multiple-cycle CPU Clocking**

Only one stage of instruction per clock cycle

Clock is made as long as the slowest stage



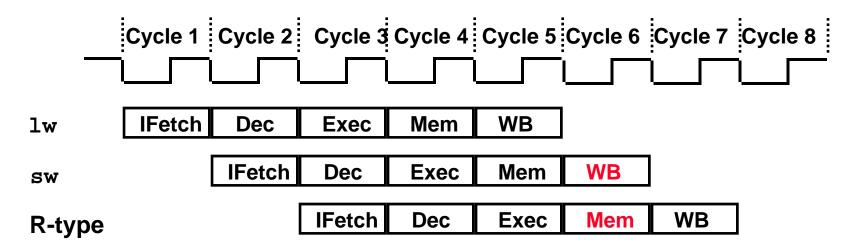
 Advantages over single cycle execution: Unused stages in a particular instruction can be skipped OR instructions can be pipelined (overlapped)

### **How Can We Make It Faster?**

- Split the multiple instruction cycle into smaller and smaller steps
  - There is a point of diminishing returns where as much time is spent loading the state registers as doing the work
- Start fetching and executing the next instruction before the current one has completed
  - Pipelining (all?) modern processors are pipelined for performance
  - Remember the performance equation:
    CPU time = CPI \* CC \* IC
- □ Fetch (and execute) more than one instruction at a time
  - Superscalar processing stay tuned

## **A Pipelined MIPS Processor**

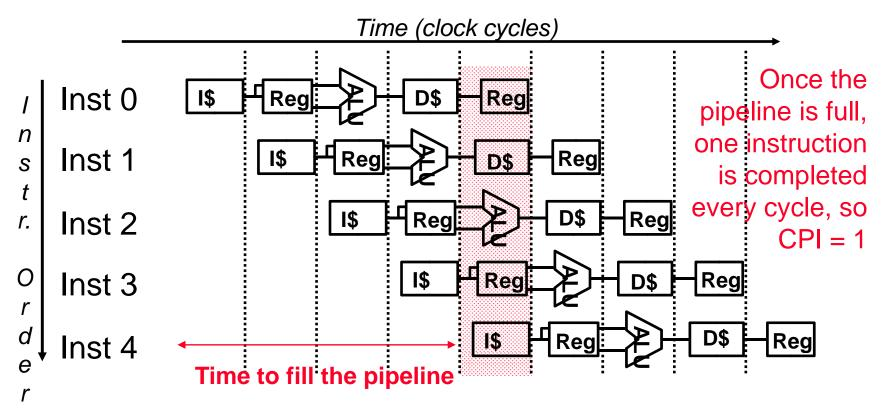
- Start the next instruction before the current one has completed
  - improves throughput total amount of work done in a given time
  - instruction latency (execution time, delay time, response time time from the start of an instruction to its completion) is not reduced



- clock cycle (pipeline stage time) is limited by the slowest stage
- for some instructions, some stages are wasted cycles

## **Why Pipeline? For Performance!**

- Under ideal conditions and with a large number of instructions, the speed-up from pipelining is approximately equal to the number of pipe stages.
  - A five-stage pipeline is nearly five times faster.



### **Pipeline Performance**

□ Assume time for stages is

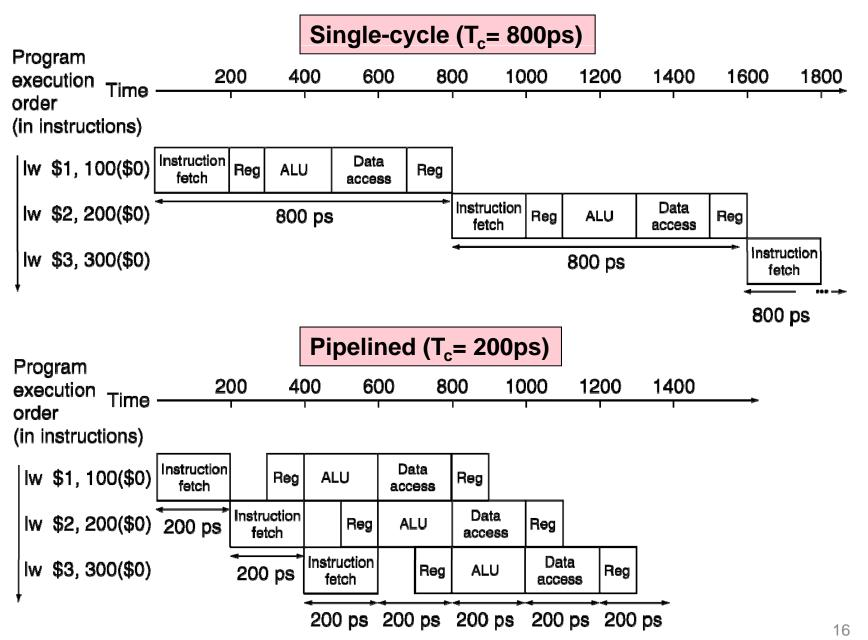
- 100ps for register read or write
- 200ps for other stages

□ What is pipelined clock rate?

• Compare pipelined datapath with single-cycle datapath

Instr	Instr fetch	Register read	ALU op	Memory access	Register write	Total time
lw	200ps	100 ps	200ps	200ps	100 ps	800ps
SW	200ps	100 ps	200ps	200ps		700ps
R-format	200ps	100 ps	200ps		100 ps	600ps
beq	200ps	100 ps	200ps			500ps

### **Pipeline Performance**



## **Pipeline Speedup**

- If all stages are balanced (i.e. all take the same time) and there are no dependencies between the instructions,
  - CPI = 1 (each instruction takes 5 cycles, but 1 completes each cycle)
  - Ideal speedup is:

Time between instructions<sub>nonpipelined</sub>

Number of stages =

Time between instructions<sub>pipelined</sub>

Speedup due to increased throughput; Latency (time for each instruction) does not decrease

□ If not balanced, speedup is less

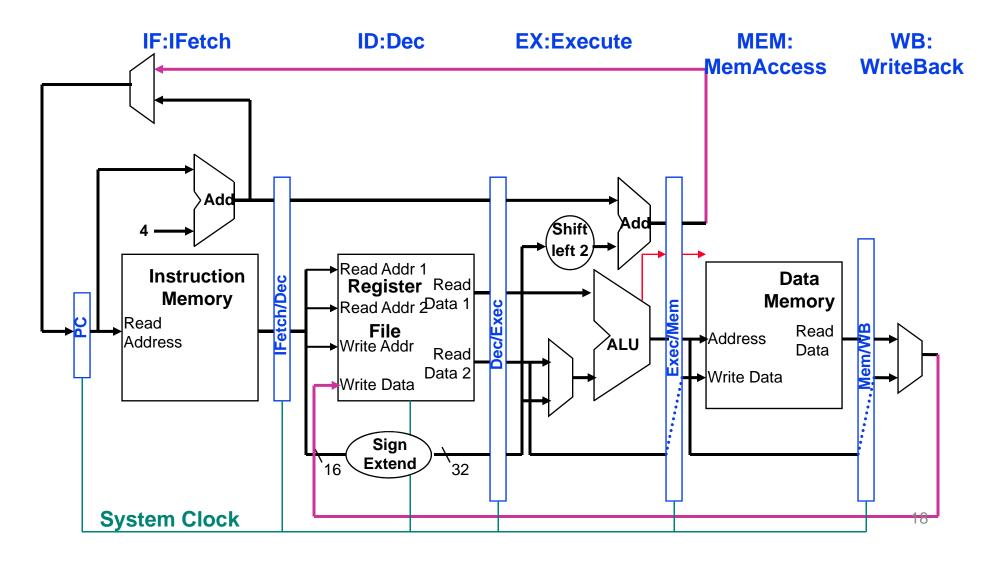
- Pipelining the three lw, speedup: 2400ps/1400ps = 1.7
- Add 1000,000 more instructions, the speedup:

 $(10^{6}*200+1400)/(10^{6}*800+2400) \sim 800/200 = 4$ 

### **MIPS Pipeline Datapath Modifications**

□ What do we need to add/modify in our MIPS datapath?

• Add State registers between each pipeline stage to isolate them



# **Pipelining the MIPS ISA**

MIPS Instruction Set designed for pipelining

All instructions are 32-bits

- Easier to fetch and decode in one cycle
- x86: 1- to 17-byte instructions

(x86 HW actually translates to internal RISC instructions!)

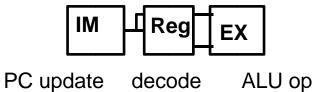
Few and regular instruction formats, 2 source register fields always in same place

- Can decode and read registers in one step
- Memory operands only in Loads and Stores
  - Can calculate address at 3<sup>rd</sup> stage, access memory at 4<sup>th</sup> stage
- Alignment of memory operands
  - Memory access takes only one cycle

### **Other Sample Pipeline Alternatives**

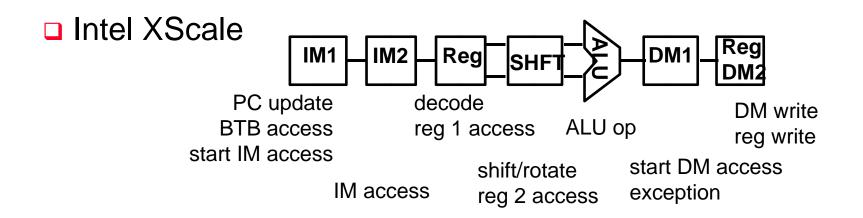
IM access

□ ARM7



reg

DM access shift/rotate access commit result (write back)



## **Can Pipelining Get us Into Trouble?**

#### □ Yes: Pipeline Hazards

- structural hazards: attempt to use the same resource by two different instructions at the same time
- data hazards: attempt to use data before it is ready
  - An instruction's source operand(s) are produced by a prior instruction still in the pipeline
- control hazards: attempt to make a decision about program control flow before the condition has been evaluated and the new PC target address calculated
  - branch instructions

Can always resolve hazards by waiting

- pipeline control must detect the hazard
- and take action to resolve hazards

## Takeaway

- All modern day processors use pipelining
- Pipelining doesn't help latency of single task, it helps throughput of entire workload
- Potential speedup: a CPI of 1 and a faster CC
  - Recall CPU time = CPI \* CC \* IC
- Pipeline rate limited by slowest pipeline stage
  - Unbalanced pipe stages make for inefficiencies
  - The time to "fill" pipeline and time to "drain" it can impact speedup for deep pipelines and short code runs
- Must detect and resolve hazards
  - Stalling negatively affects CPI (makes CPI more than the ideal of 1)
  - Compiler can arrange code to avoid hazards and stalls: Requires knowledge of the pipeline structure