CS3350: Efficient Usage of GPUs Memory Hierrachy: Lesson Learning through Matrix Transposition

Marc Moreno Maza

University of Western Ontario, London, Ontario (Canada)

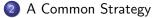
UWO CS3350

(Moreno Maza)

CS3350: Efficient Usage of GPUs Memory Hi









Optimizing Matrix Transpose with CUDA

(日) (同) (三) (三)

Plan



2 A Common Strategy



Optimizing Matrix Transpose with CUDA

(日) (同) (三) (三)

Reversing an array (1/4)

Write a CUDA kernel (and the launching code) implementing the reversal of an input integer n. This reversing process will be out-of-place. We shall proced as follows:

- (1) start with a naive kernel not using shared memory
- (2) then develop a kernel using shared memory.

イロト 不得下 イヨト イヨト

Reversing an array (2/4)

```
__global__ void reverseArrayBlock(int *d_out, int *d_in)
{
    int inOffset = blockDim.x * blockIdx.x;
    int outOffset = blockDim.x * (gridDim.x - 1 - blockIdx.x);
    int in = inOffset + threadIdx.x;
    int out = outOffset + (blockDim.x - 1 - threadIdx.x);
    d_out[out] = d_in[in];
}
int numThreadsPerBlock = 256;
```

```
int numBlocks = dimA / numThreadsPerBlock;
```

```
dim3 dimGrid(numBlocks);
```

```
dim3 dimBlock(numThreadsPerBlock);
```

```
reverseArrayBlock<<< dimGrid, dimBlock >>>( d_b, d_a );
```

E Sac

- 4 同 6 4 日 6 4 日 6

Reversing an array (3/4)

```
__global__ void reverseArrayBlock(int *d_out, int *d_in)
ł
   extern __shared__ int s_data[];
   int inOffset = blockDim.x * blockIdx.x;
   int in = inOffset + threadIdx.x;
   // Load one element per thread from device memory and store it
   // *in reversed order* into temporary shared memory
   s data[blockDim.x - 1 - threadIdx.x] = d in[in]:
   // Block until all threads in the block have
   // written their data to shared mem
   __syncthreads();
   // write the data from shared memory in forward order,
   // but to the reversed block offset as before
   int outOffset = blockDim.x * (gridDim.x - 1 - blockIdx.x);
   int out = outOffset + threadIdx.x;
   d_out[out] = s_data[threadIdx.x];
```

}

Reversing an array (4/4)

```
int numThreadsPerBlock = 256;
int numBlocks = dimA / numThreadsPerBlock;
int sharedMemSize = numThreadsPerBlock * sizeof(int);
// launch kernel
dim3 dimGrid(numBlocks);
dim3 dimBlock(numThreadsPerBlock);
reverseArrayBlock<<< dimGrid,dimBlock,haredMemSize >>>(d_b,d_a)
```

Plan

1 Using Shared Memory


2 A Common Strategy



Optimizing Matrix Transpose with CUDA

(日) (周) (三) (三)

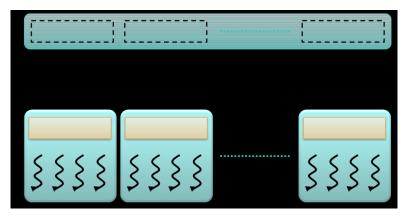
Partition data into subsets that fit into shared memory



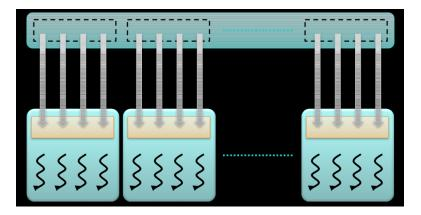
(Moreno Maza)

CS3350: Efficient Usage of GPUs Memory Hi

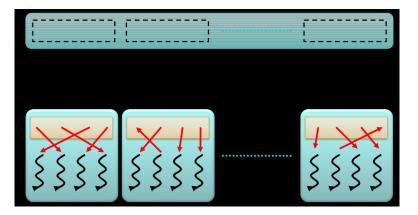
Handle each data subset with one thread block



Load the subset from global memory to shared memory, using multiple threads to exploit memory-level parallelism.

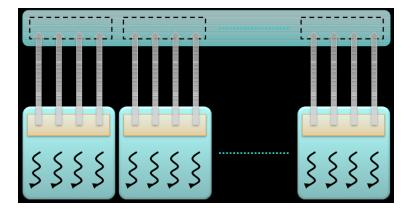


Perform the computation on the subset from shared memory.



- ₹ 🗦 🕨

Copy the result from shared memory back to global memory.



- Carefully partition data according to access patterns
- If read only, use __constant__ memory (fast)
- for read/write access within a tile, use __shared__ memory (fast)
- for read/write scalar access within a thread, use registers (fast)
- R/W inputs/results cudaMalloc'ed, use global memory (slow)

Plan



2 A Common Strategy



Optimizing Matrix Transpose with CUDA

(日) (同) (三) (三)

Matrix transpose characteristics (1/2)

- We optimize a transposition code for a matrix of floats. This operates out-of-place:
 - input and output matrices address separate memory locations.
- For simplicity, we consider an $n \times n$ matrix where 32 divides n.
- We focus on the device code:
 - the host code performs typical tasks: data allocation and transfer between host and device, the launching and timing of several kernels, result validation, and the deallocation of host and device memory.
- Benchmarks illustrate this section:
 - we compare our matrix transpose kernels against a matrix copy kernel,
 - for each kernel, we compute the effective bandwidth, calculated in GB/s as twice the size of the matrix (once for reading the matrix and once for writing) divided by the time of execution,
 - Each operation is run NUM_REFS times (for normalizing the measurements),
 - This looping is performed once over the kernel and once within the kernel,
 - The difference between these two timings is kernel launch and synchronization overheads.

Matrix transpose characteristics (2/2)

- We present hereafter different kernels called from the host code, each addressing different performance issues.
- All kernels in this study launch thread blocks of dimension 32x8, where each block transposes (or copies) a tile of dimension 32x32.
- As such, the parameters TILE_DIM and BLOCK_ROWS are set to 32 and 8, respectively.
- Using a thread block with fewer threads than elements in a tile is advantageous for the matrix transpose:
 - each thread transposes several matrix elements, four in our case, and much of the cost of calculating the indices is amortized over these elements.
- This study is based on a technical report by Greg Ruetsch (NVIDIA) and Paulius Micikevicius (NVIDIA).

A B A B A B A
 A
 A
 A
 A
 A
 A
 A
 A
 A
 A
 A
 A
 A
 A
 A
 A
 A
 A
 A
 A
 A
 A
 A
 A
 A
 A
 A
 A
 A
 A
 A
 A
 A
 A
 A
 A
 A
 A
 A
 A
 A
 A
 A
 A
 A
 A
 A
 A
 A
 A
 A
 A
 A
 A
 A
 A
 A
 A
 A
 A
 A
 A
 A
 A
 A
 A
 A
 A
 A
 A
 A
 A
 A
 A
 A
 A
 A
 A
 A
 A
 A
 A
 A
 A
 A
 A
 A
 A
 A
 A
 A
 A
 A
 A
 A
 A
 A
 A
 A
 A
 A
 A
 A
 A
 A
 A
 A
 A
 A
 A
 A
 A
 A
 A
 A
 A
 A
 A
 A
 A
 A
 A
 A
 A
 A
 A
 A
 A
 A
 A
 A
 A
 A
 A
 A
 A
 A
 A
 A
 A
 A
 A
 A
 A
 A
 A
 A
 A
 A
 A
 A
 A
 A
 A
 A
 A
 A
 A
 A
 A
 A
 A
 A
 A
 A
 A
 A
 A
 A
 A
 A
 A
 A
 A
 A
 A
 A
 A
 A
 A
 A
 A
 A
 A
 A
 A
 A
 A
 A
 A
 A
 A
 A
 A
 A
 A
 A
 A
 A
 A
 A
 A
 A
 A
 A
 A
 A
 A
 A
 A
 A
 A
 A
 A
 A
 A
 A
 A
 A
 A
 A
 A
 A
 A
 A
 A
 A
 A
 A
 A
 A
 A
 A
 A
 A
 A
 A
 A
 A
 A
 A
 A
 A
 A
 A
 A
 A
 A
 A
 A
 A
 A
 A
 A
 A
 A
 A
 A
 A
 A
 A
 A
 A
 A
 A
 A
 A
 A
 A
 A
 A
 A
 A
 A
 A
 A
 A
 A
 A
 A
 A
 A
 A
 A
 A
 A
 A
 A
 A
 A
 A
 A
 A
 A
 A
 A
 A
 A
 A
 A
 A
 A
 A
 A
 A
 A
 A
 A
 A
 A
 A
 A
 A
 A
 A
 A
 A
 A
 A
 A
 A
 A
 A
 A
 A
 A
 A
 A
 A
 A
 A
 A
 A
 A
 A
 A
 A

A simple copy kernel (1/2)

```
int xIndex = blockIdx.x*TILE_DIM + threadIdx.x;
int yIndex = blockIdx.y*TILE_DIM + threadIdx.y;
int index = xIndex + width*yIndex;
```

```
for (int r=0; r < nreps; r++) { // normalization outer loop
  for (int i=0; i<TILE_DIM; i+=BLOCK_ROWS) {
     odata[index+i*width] = idata[index+i*width];
   }
}</pre>
```

ł

・ロ と く 母 と く ヨ と く 日 と く り く つ

A simple copy kernel (2/2)

ł

- odata and idata are pointers to the input and output matrices,
- width and height are the matrix x and y dimensions,
- nreps determines how many times the loop over data movement between matrices is performed.
- In this kernel, xIndex and yIndex are global 2D matrix indices,
- used to calculate index, the 1D index used to access matrix elements.

```
__global__ void copy(float *odata, float* idata, int width,
int height, int nreps)
```

```
int xIndex = blockIdx.x*TILE_DIM + threadIdx.x;
int yIndex = blockIdx.y*TILE_DIM + threadIdx.y;
int index = xIndex + width*yIndex;
```

A naive transpose kernel

ł

_global__ void transposeNaive(float *odata, float* idata, int width, int height, int nreps)

```
int xIndex = blockIdx.x*TILE_DIM + threadIdx.x;
int yIndex = blockIdx.y*TILE_DIM + threadIdx.y;
int index_in = xIndex + width * yIndex;
int index_out = yIndex + height * xIndex;
for (int r=0; r < nreps; r++) {
  for (int i=0; i<TILE_DIM; i+=BLOCK_ROWS) {
    odata[index_out+i] = idata[index_in+i*width];
  }
}
```

イロト イポト イヨト イヨト

Naive transpose kernel vs copy kernel

The performance of these two kernels on a 2048×2048 matrix using a GTX280 is given in the following table:

Routine	Bandwidth (GB/s)
сору	105.14
naive transpose	18.82

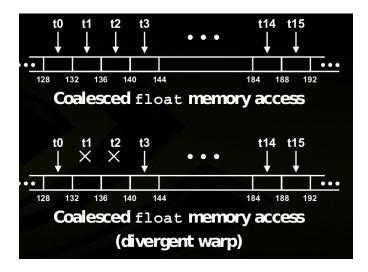
The minor differences in code between the copy and nave transpose kernels have a profound effect on performance.

Coalesced Transpose (1/11)

- Because device memory has a much higher latency and lower bandwidth than on-chip memory, special attention must be paid to: how global memory accesses are performed?
- The simultaneous global memory accesses by each thread of a half-warp (16 threads on G80) during the execution of a single read or write instruction will be **coalesced** into a single access if:
 - The size of the memory element accessed by each thread is either 4, 8, or 16 bytes.
 - The address of the first element is aligned to 16 times the element's size.
 - The elements form a contiguous block of memory.
 - The *i*-th element is accessed by the *i*-th thread in the half-warp.
- Last two requirements are relaxed with compute capabilities of 1.2.
- Coalescing happens even if some threads do not access memory (divergent warp)

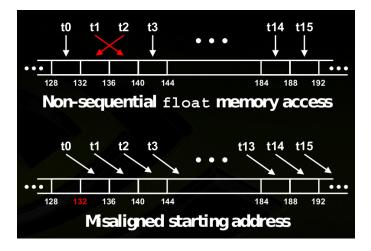
(日) (同) (ヨ) (ヨ) (ヨ)

Coalesced Transpose (2/11)



3 April 2014 23 / 38

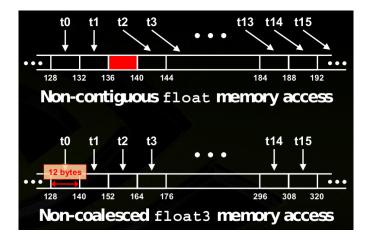
Coalesced Transpose (3/11)



3 April 2014 24 / 38

Image: A image: A

Coalesced Transpose (4/11)



3 April 2014 25 / 38

A (10) N (10)

Coalesced Transpose (5/11)

- Allocating device memory through cudaMalloc() and choosing TILE_DIM to be a multiple of 16 ensures alignment with a segment of memory, therefore all loads from idata are coalesced.
- Coalescing behavior differs between the simple copy and naive transpose kernels when writing to odata.
- In the case of the naive transpose, for each iteration of the i-loop a half warp writes one half of a column of floats to different segments of memory:
 - resulting in 16 separate memory transactions,
 - regardless of the compute capability.

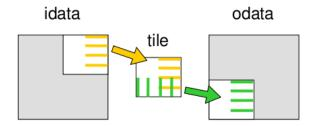
イロト 不得下 イヨト イヨト

Coalesced Transpose (6/11)

- The way to avoid uncoalesced global memory access is
 - to read the data into shared memory and,
 - a have each half warp access non-contiguous locations in shared memory in order to write contiguous data to odata.
- There is no performance penalty for non-contiguous access patterns in shared memory as there is in global memory.
- a __synchthreads() call is required to ensure that all reads from idata to shared memory have completed before writes from shared memory to odata commence.

Coalesced Transpose (7/11)

__global__ void transposeCoalesced(float *odata, float *idata, int width, int height) // no nreps param ł __shared__ float tile[TILE_DIM][TILE_DIM]; int xIndex = blockIdx.x*TILE DIM + threadIdx.x: int yIndex = blockIdx.y*TILE_DIM + threadIdx.y; int index_in = xIndex + (yIndex)*width; xIndex = blockIdx.y * TILE_DIM + threadIdx.x; yIndex = blockIdx.x * TILE_DIM + threadIdx.y; int index_out = xIndex + (yIndex)*height; for (int i=0; i<TILE_DIM; i+=BLOCK_ROWS) {</pre> tile[threadIdx.y+i][threadIdx.x] = idata[index_in+i*width]; } __syncthreads(); for (int i=0; i<TILE_DIM; i+=BLOCK_ROWS) {</pre> odata[index_out+i*height] = tile[threadIdx.x][threadIdx.y+i]; Coalesced Transpose (8/11)



- The half warp writes four half rows of the idata matrix tile to the shared memory 32x32 array tile indicated by the yellow line segments.
- After a __syncthreads() call to ensure all writes to tile are completed,
- the half warp writes four half columns of tile to four half rows of an odata matrix tile, indicated by the green line segments.

Coalesced Transpose (9/11)

Routine	Bandwidth (GB/s)
сору	105.14
shared memory copy	104.49
naive transpose	18.82

While there is a dramatic increase in effective bandwidth of the coalesced transpose over the naive transpose, there still remains a large performance gap between the coalesced transpose and the copy:

- One possible cause of this performance gap could be the synchronization barrier required in the coalesced transpose.
- This can be easily assessed using the following copy kernel which utilizes shared memory and contains a __syncthreads() call.

Coalesced Transpose (10/11)

```
_global__ void copySharedMem(float *odata, float *idata,
                            int width, int height) // no nreps param
  __shared__ float tile[TILE_DIM][TILE_DIM];
  int xIndex = blockIdx.x*TILE_DIM + threadIdx.x;
  int yIndex = blockIdx.y*TILE_DIM + threadIdx.y;
 int index = xIndex + width*yIndex;
 for (int i=0; i<TILE_DIM; i+=BLOCK_ROWS) {</pre>
      tile[threadIdx.y+i][threadIdx.x] =
        idata[index+i*width];
 }
 __syncthreads();
 for (int i=0; i<TILE_DIM; i+=BLOCK_ROWS) {</pre>
      odata[index+i*width] =
        tile[threadIdx.y+i][threadIdx.x];
```

ł

・ロ と く 母 と く ヨ と く 日 と く り く つ

Coalesced Transpose (11/11)

Routine	Bandwidth (GB/s)
сору	105.14
shared memory copy	104.49
naive transpose	18.82
coalesced transpose	51.42

The shared memory copy results seem to suggest that the use of shared memory with a synchronization barrier has little effect on the performance, certainly as far as the *Loop in kernel* column indicates when comparing the simple copy and shared memory copy.

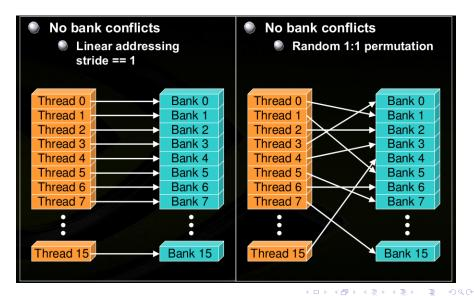
Shared memory bank conflicts (1/6)

- Shared memory is divided into 16 equally-sized memory modules, called banks, which are organized such that successive 32-bit words are assigned to successive banks.
- These banks can be accessed simultaneously, and to achieve maximum bandwidth to and from shared memory the threads in a half warp should access shared memory associated with different banks.
- The exception to this rule is when all threads in a half warp read the same shared memory address, which results in a broadcast where the data at that address is sent to all threads of the half warp in one transaction.
- One can use the warp_serialize flag when profiling CUDA applications to determine whether shared memory bank conflicts occur in any kernel.

(Moreno Maza)

< 回 ト < 三 ト < 三 ト

Shared memory bank conflicts (2/6)

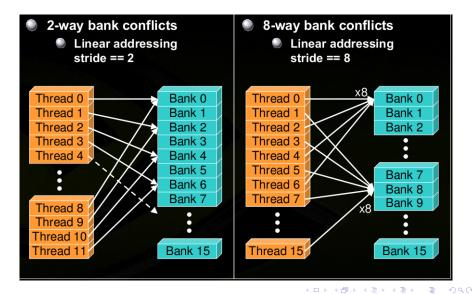


(Moreno Maza)

CS3350: Efficient Usage of GPUs Memory Hi

3 April 2014 34 / 38

Shared memory bank conflicts (3/6)



(Moreno Maza)

CS3350: Efficient Usage of GPUs Memory Hi

3 April 2014 35 / 38

Shared memory bank conflicts (4/6)

- () The coalesced transpose uses a 32×32 shared memory array of floats.
- For this sized array, all data in columns k and k+16 are mapped to the same bank.
- As a result, when writing partial columns from tile in shared memory to rows in odata the half warp experiences a 16-way bank conflict and serializes the request.
- A simple way to avoid this conflict is to pad the shared memory array by one column:

__shared__ float tile[TILE_DIM][TILE_DIM+1];

- 4 同 6 4 日 6 4 日 6

Shared memory bank conflicts (5/6)

- The padding does not affect shared memory bank access pattern when writing a half warp to shared memory, which remains conflict free,
- but by adding a single column now the access of a half warp of data in a column is also conflict free.
- The performance of the kernel, now coalesced and memory bank conflict free, is added to our table on the next slide.

Shared memory bank conflicts (6/6)

Device : Tesla M2050 Matrix size: 1024 1024, Block size: 32 8, Tile size: 32 32 Routine Bandwidth (GB/s) copy 105.14 shared memory copy 104.49 naive transpose 18.82 coalesced transpose 51.42 conflict-free transpose 99.83

- While padding the shared memory array did eliminate shared memory bank conflicts, as was confirmed by checking the warp_serialize flag with the CUDA profiler, it has little effect (when implemented at this stage) on performance.
- As a result, there is still a large performance gap between the coalesced and shared memory bank conflict free transpose and the shared memory copy.

(Moreno Maza)

CS3350: Efficient Usage of GPUs Memory Hi

3 April 2014 38 / 38