Please look at the course syllabus in OWL (owl.uwo.ca).

Computer Science 1033

WELCOME TO MULTIMEDIA & COMMUNICATIONS

"Education: Being able to differentiate between what you do know and what you don't. It's knowing where to go to find out what you need to know, and it's knowing how to use the information once you get it." \rightarrow William Feather

Overview of Today's Topics

- Introduction to the lecturers and let's find out about you!
- Introduction to the course
- What will you need to purchase
- Go over course outline
- Visit the course website:
 - http://owl.uwo.ca
- Closing Remarks

LOTS OF VALUABLE INFORMATION

of En alidos

Introduction to the Lecturer

- Tuesday Class
 - · Head Instructor: Bryan Sarlo
 - Email: bsarlo@uwo.ca
 - Office: Middlesex College Room 361
 - Office Hours (both in person and on zoom):
 - · Available by email appointment
 - · Not sure of his hours yet (will be in the syllabus)
- The best way to contact us is via email:
 - Make sure you put CS1033 in the subject line.
 - Email us with your @uwo.ca account.
 - We may email the entire class sometimes, check your UWO email at least every 72 hours.
 - NOTE:We don't always check email on Saturday and Sunday.

of 50 slides

Introduction to YOU

- How many of you are:
 - In first year?
 - In MIT?
 - In BMOS?
 - In Computer Science?
- In second, third or fourth year?
- · How did you hear about this course?
 - From a friend or relative
 - From a counsellor
 - Read about it in the calendar or on the web

4 of 50 slides

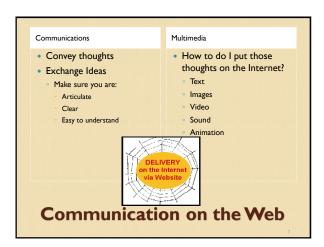
Introduction to YOU

- How many of you have used:
 - Affinity Photo/Photoshop?
 - Web building software?
 - FTP?
 - Animation building software?
 - Sound editing software (like Audacity)?
- Movie making software (like iMovie)?
- DON'T WORRY! REMEMBER: I am assuming you don't know any of the above software!

5 of 50 slides

Introduction to the Course

- What is this course all about?
- Communication on the world wide web!
 - What to communicate → up to you
 - How to communicate → up to you but with some guidance from me



Learning Outcomes

- Upon completion of this course, you should be able to:
 - Apply the 4 basic design principles in order to create an effective and eye pleasing design
 - Sample and quantize different forms of analog data to convert it to digital data
- Understand how compression affects different forms of data and how to helps us decide how we represent the data
- Explain how the internet is represented, how data travels across it and how websites are represented on it
- Describe the algorithm Google uses when searching and the other considerations it takes into account when performing a search.
- $^{\circ}\,$ Describe how animation, video and audio are represented on a
- · Create and manipulate images and animation using PowerPoint
- Create and edit video clips and audio clips
- Create webpages that include text, images, video, animations and audio WITHOUT using template based web building software

What will I learn?

- LECTURES →
 LABS (10 labs) →
 - Multimedia Components File Transfer (I)
 - Text
- Affinity (2)
- Graphics
- HTML5Editor(3)
- Animation
- PowerPoint Animation(2)
- Video
- Audacity (1)
- Sound
- Shotcut and integration (1)

What do you need to purchase?

- Digital Textbook wri course!
- Costs just around \$3
- It contains more in-d topics taught in class, review questions afte
- Purchase book here: https://he.kendallhunt and-communication



10 of 50 slides

What do I need to purchase?

- · Lecture notes are available on the website
- Software is available in MC230 and NCB105 and MC240. MC240 is open 24/7 for you to
- Following software is free:
 - Shotcut
 - Audacity
 - SFTP Software (WinSCP is available from ITS, Mac users can use Fugu or Filezilla)
 - HTML5-Editor

II of 50 slides

What will I need to purchase?

Affinity Photo Software (95 dollars):

MAKE SURE YOU GET AFFINITY PHOTO (NOT Designer or Publisher) https://affinity.serif.com/en-gb/photo/#buy (NOT the iPad Version)

- Note:Western students gets a discount. It will cost 45 dollars but you MUST order before Friday, January 20 or you will NOT get the discount. Then you will receive your license key the following week (week of January 30th) (we have to do a bulk purchase).
- The place you pay is here: https://csd.purplepay.uwo.ca/ 45 dollars
- You must use a credit card at this site.
- You need to indicate the operating system of your laptop
- Do NOT click on the CONTACT US Link they can't help, just be patience, it is a mass order so it takes time.
- MC230 and NCB105 and MC240 have Affinity Photo
- Free 7 day trial version
- Middlesex College labs are open 24/7 as long as there is no lab being conducted in them. You need your student card to get into the building and into the lab rooms.

Peer Marking Subscription

- · We are doing Peer Marking for the assignments (more info in a minute)
- Kritik.io
- 20 dollars
- You MUST purchase a subscription to this in order to take this course. You cannot complete the course without making this purchase.

Let's go over the Course Outline

- READ THE COURSE OUTLINE, it is a contract between you and me!
- Lectures → We are doing FLIPPED/BLENDED CLASSES!
- Quizzes → worth 8% of final grade
- Integrity Quiz → worth 1% of final grade
- Labs → worth 8% of final grade
- Assignments:
 - Poster Assignment → 8 %
 - Web Assignment → I 5 %
 - Major Assignment → 20 %
- Exam → worth 40%

Consulting

- Both professors have office hours
- Each of our teaching assistants must consult 2 hours a week during assignments.
- · Consulting by teaching assistants will likely be done via Zoom - please check Owl for the zoom room and remember that the t.a. will only let you in one at a time.
- · Consulting hours are posted in Owl.

Lectures

- We have blended classes.
- Lectures will be videos that you watch every week on your
- Come to class every OTHER week and we will do activities that will help you do better on the quizzes and the assignments → FLIPPED/BLENDED CLASSROOMS!
- The dates for the flipped classrooms (i.e. the dates you come to class) are:
 - Tuesday, Jan 23 (watch videos week I & 2)
 - Tuesday, Feb 6 (watch videos week 3 & 4)
- Tuesday, Feb 27 (watch videos week 5 & 6) Tuesday, March 12 (watch videos week 7 & 8)
- Tuesday, March 26 (watch video week 9 & 10)
- We will do activities mostly during these sessions to reinforce material, we will not be teaching you new material.

Lectures/Quizzes continued

- On the opposite weeks, you will have a quiz during YOUR lecture time to make sure you are watching the videos. The quizzes will be:
- Tuesday, Jan 30 (watch videos week 1 & 2)
- Tuesday, Feb 13 (watch videos week 3 & 4)
- Tuesday, March 5 (watch videos week 5 & 6)
- Tuesday, March 19 (watch videos week 7 & 8)
- Tuesday, April 2 (watch video week 9 & 10)
- Quizzes Info:
 - 40 minutes long
 - Always on the previous 2 weeks worth of lecture videos (not lab material unless they overlap)
 - Given via Owl and open book (only open during lecture time)
 - We drop your lowest quiz.

Labs

- NO LABSTHIS FIRST WEEK!
- Always bring a memory stick to your lab! Labs 8, 9 and 10 bring headphones.
- Labs are worth I mark each but we drop your lowest two labs. Lab marks add up to 10, you will get either 8% or the total of all your lab marks, which ever is lower.
- Need your student card to open the door to the labs in Middlesex College
- Lab attendance is mandatory
- You MUST attend the lab you registered for, you may NOT switch labs during the term
- Labs 1-10 are worth 1% each
- Your lab mark will be updated every week in Owl by your teaching assistant.
- You can not make up a lab, that is why we mark it out of 8 rather than 10, so you have a bit of wiggle room in case you are sick/busy/sleep in two weeks!
- If you miss more than 2 labs, the weight of the missed lab will move to the final
- it is easier to get 100% on the lab than on the final exam so it is NOT a good option to skip a
- There will be questions about the labs on the final exam, so it is NOT a good option to skip a
- The assignments are based on your understanding of the labs, so it is NOT a good option to skip a lab
- Some labs build on knowledge from previous labs, so it is NOT a good option to skip a lab.

Labs continued...

- Remember to ALWAYS sign the TA's attendance sheets! It is up to you to make sure that your attendance was recorded so you get the mark.
- You MUST do the lab during the 2 hour lab period. DON'T come to the lab with it already completed.
- If you are trying/working hard, you will get the 1%, if you are
 playing on your phone the whole lab, you will NOT get the
 1% even if you show up.
- If you attended and completed a lab but your mark isn't updated within a week, contact the TA to ask about the missing mark. Don't wait until the end of term to ask about missing marks.
- Once the lab marks are posted, you have 2 weeks to complain if it is incorrect.

9 of 50 slides


Labs continued...


- A strike out in the gradebook in owl is just to show that we drop your 2 lowest marks
- I only teach this course, I have nothing to do with enrollment so I can NOT switch your lab for you.
- We do NOT allow you to switch labs, so please do not waste our time by emailing us during the term to see if you can do it just for one week.


20 of 50 slides

Assignments

- **Poster Assignment** → Design a poster for a given scenario (Affinity) (8%)
- Web Assignment→ Design a website for a given scenario (HTML5-Editor & Affinity) (15%)
- Major Assignment → Design a website about Movies (HTML5-Editor,Affinity, PowerPoint, Shotcut/iMovie) (20%)
- Here are some examples from previous years...











Major Assignment Continued...

 Had to contain video and animation, here are some samples from previous years:





http://www.csd.uwo.ca/~lreid/AnimationExamples/flashbasketball.swf http://www.csd.uwo.ca/~lreid/AnimationExamples/reightrain.swf http://www.csd.uwo.ca/~lreid/AnimationExamples/reightrain.swf http://www.csd.uwo.ca/~lreid/AnimationExamples/puggie2.swf http://www.csd.uwo.ca/~lreid/AnimationExamples

- https://cs1033.gaul.csd.uwo.ca/~lreid2/other/student33/major/index.html
- https://cs1033.gaul.csd.uwo.ca/~lreid2/other/student34/major/ https://cs1033.gaul.csd.uwo.ca/~lreid2/other/student31/major/

of 50 slides

Assignments

- Students will lose 15% off the assignments grade for each day it is late. Thus an assignment that is 2 days late and was marked at 85% would receive 55%
- No assignments more than 3 days late will be accepted
- NO EXTENSIONS WILL BE GIVEN FOR ASSIGNMENTS unless instructed by the student's academic counsellor.
- For assignments only, we give you 3 late coupons for the term.

28 of 50 slides

Handing in/Marking Assignments

- You will be submitting a link to your assignment via kritik.io
- After the late period is over, you will be assigned 5-6 other students to mark according to our rubric that we have set up in kritik
- You will get 2 or 3 days to complete the marking (it should not take more than 1.5 hours in total).
- After all the marking is done, you will get 24 hours to review how you were marked and evaluate the people who marked you. (this part should take no more than 5 minutes).
- All dates are in the Owl Calendar

29 of 50 slides

Marking of Assignments


- 80% of your grade is based on the marks your peers gave you.
- 10% of your grade is based on how well you mark your peers.
- 5% of your grade is based on what your peers think of your written comments about your marking.
- 5% of your mark is based on you checking how you were marked. (EASY marks for this part!)

Marking Assignments

- If you think your assignment was marked incorrectly, you can submit a dispute and we will check to see if one of the markers made a mistake.
- You cannot dispute subjective rubric items, you can only dispute the non subjective items. (Must dispute within 4 days)
- You get a better mark if you give the correct mark, not the highest easy mark, nor the hard low mark but the deserved mark, so mark carefully
- This process helps you do better in the course because it helps you do better on the next assignment

31 of 50 slides







- If you can read and follow instructions, you should be able to get at least 70% on all the assignments. The assignments have subjective parts, do not expect to get 100%. If you are expecting to get 100% on every assignment in order to get into med school, this isn't the course for you.
- Test what you hand in to Kritik on a DIFFERENT computer/your phone. It might work fine on your computer but not work for anyone else.
- Cheating → we have seen lots of students cheat last term. The course material is not super hard but it does require effort (if you want a bird course – this ain't it!)
 - Bryan and Laura are VERY available to help you if you get stuck so there is NO Reason to cheat, it is not worth the risk!

Peer Marking Benefits

- Timely Feedback
- Exposure to multiple points of view
- Learning to accept and deliver feedback
- Engaging with the material at a deeper level (especially between assignment 2 and 3)
- Rubrics are clear and fair to every student in the course
- Students are rewarded not just for creating the assignment but also for being a careful and thoughtful marker (more than one way to use your talents on assignments).

Late Coupons for Assignments

- Can only use the 3 late coupons ONLY on assignments
- You get 3 late coupons for the WHOLE term
- Cannot use them to push you past the last possible date to hand in.
- Each coupon removes one day's late penalty.
- Gradebook will contain # of coupons you have left (give me time to update this ©)

Late Coupons Continued

- You can use all 3 coupons on one assignment but then you have none left for later assignments.
- To use one, go to Owl>Tests&Quizzes during the 3 days that you can hand in late
- You do not need to use them, try to hand in on time, this is only if you are really crammed for
- You may only use them on the creation phase of the assignment NOT on marking or feedback phase.

Late Coupons Continued...

- Example: assume an assignment is due on Friday, Oct 18, 2030 at 11:59pm. Then:
 - You may not hand in more than 3 days late (so no matter what, if you hand in after Monday, Oct 21 at 11:59pm, we will not accept your assignment, even if you used all 3 late
 - If you hand in to Kritik.io before 11:59pm, Oct 18, no need to use a coupon!
 - If you hand in to Kritik.io on Saturday, Oct 19, then you can (you don't have to use it but you can) submit I coupon (if you still have coupons left) to remove the -15% penalty.
 - Go to OWL>Tests&Quizzes AFTER 11:59pm on Oct 18 to say how many coupons you want to use if you do decide to use a late coupon(s).

Exam

- There is only a final exam in this course, no midterm
- Final Exam is about 150 multiple choice and true or false questions...LOTS OF MEMORIZATION REQUIRED (IT WILL NOT BE OPEN BOOK!)
- Worth 40% of final mark
- · Final exam mark combined with the major assignment mark must be over 45% to pass the course.
- Must get over 45% on the final exam to get over a 59% in the course and over 35% to pass the course.
- See your Academic Counsellor in your Dean's office if you can not attend the exam, DO NOT SEE ME, I can't do anything about final exams!
- Exam is automatically checked for cheating, DON'T CHEAT!

Integrity/Organizational Quiz

- · Based on everything I said today and the course syllabus and academic integrity
 - Sample questions:
 - I. If I miss my lab, I can just go to another lab to make it up.


 - The professor can switch my lab for me.
- You get unlimited tries; you must get at least 90% on it in order to open up the rest of the course material.
- You must complete it during January AND get over 90% on it to get the 1% towards your final grade.
- If you get stuck on a question, and can't get it after 3 or 4 tries, email me and I will give you a hint.
- Don't forget to complete it.

Let's Look At The Website

• Course Website (announcements, lab information) → http://owl.uwo.ca







Some advice to do well in this course:

- Prepare for (read over before the lab) and attend all your labs
- Attend the flipped classroom sessions.
- Do all your assignments, especially the last one
- The final exam is mostly memorization, review your notes every week.
- Then you have an excellent chain very well in this course ☺



Last Slide!

- You can't register for Kritik until the add/drop is over! Don't email us about this!
- For next week:
 - READ THE COURSE OUTLINE CAREFULLY
 - Do the quiz in OWL! remember you can't see anything for the course without getting 90% on it!
 - Once you are done the Integrity Quiz, start watching the Week I and 2 videos for next class
- ANY QUESTIONS?